

## MCH20/24

CHARGING RATE MCH20 :330 L /min - 20 m³/h
CHARGING RATE MCH24 :400 L /min - 24 m³/h

FILLING TIME TANK 80 L - 0/200 Bar:

MCH20: 48 min - MCH24: 37 min

WORKING PRESSURE :

200 Bar - 2900 Psi 250 Bar - 3800 Psi

DRIVEN BY: Three-phase electric motor (Explosion Proof EEX)

POWER : 9 KW (400/690 V - 50 HZ)

DIMENSIONS : height 179 cm / 70" - width 82 cm / 32"

depth 133 cm / 52"

DRY WEIGHT: 420 Kg / 925 lbs

NOISE: 70 dB at 1 m distance

N° STAGES AND CYLINDERS: 4

LUBRICANT : Coltri Oil CE 750

FRAME: Powder coated steel

SEPARATORI DI CONDENSA : 3

FILTRATION: 4 Hyperfilter

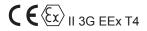
molecular sieve and active carbon

SAFETY PRESSURE SWITCH: 3 interstage, 1 last stage

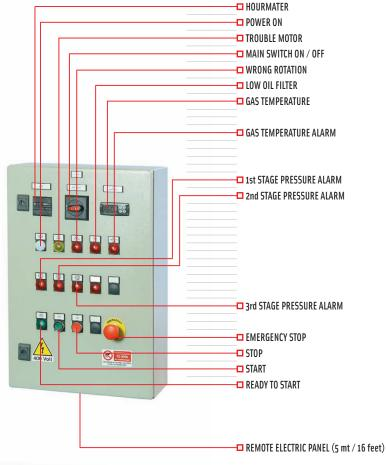
INTERSTAGE COOLERS AND AFTER COOLERS:

— Stainless steel

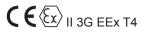






















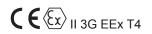












www.aerotecnicacoltri.it